Residual efficacy of spinosad-treated surfaces on *Rhyzopertha dominica* and *Tribolium castaneum* adults

Leanage Kanaka Wolly Wijayaratne^{*}, Dissanayaka Mudiyanselage Saman Kumara Dissanayaka, Abeysinghe Mudiyanselage Prabodha Sammani, Rohan Harshalal Sarathchandra Rajapakse

*Corresponding author, Email: wollylk@yahoo.com DOI 10.5073/jka.2018.463.164

Abstract

Rhyzopertha dominica and *Tribolium castaneum* cause massive losses in stored food. These insects are effectively controlled by synthetic insecticides and fumigants but they accompany many demerits on biotic and abiotic environment. Spinosad is a bacterial formulation and a reduced-risk insecticide which is registered for stored grain protection in many countries. Despite many avenues of research on spinosad, its residual efficacy on certain insect species remains undiscovered. The objective of this research was to evaluate the residual efficacy of spinosad-treated surfaces on the survival of *R. dominica* and *T. castaneum* adults. The label rate of spinosad (25 ppm) was sprayed on polypropylene, jute, polythene, metal and filter paper. One-month-old twenty adults of *R. dominica* or *T. castaneum* were introduced on to the surfaces treated with spinosad and maintained at ambient environmental conditions. The mortality was counted at 2 and 6 days following introduction of adults. The mortality differed with the surface, insect species and duration of exposure. The current study highlights the possibility of controlling *R. dominica* or *T. castaneum* by spinosad sprayed on different surfaces.

Keywords: Rhyzopertha dominica, Tribolium castaneum, Spinosad, Surfaces, Residual efficacy

Introduction

Rhyzopertha dominica and *Tribolium castaneum* are serious pests of stored products. The synthetic neurotoxic insecticides are the common control methods for these insects (Ghimire *et al.*, 2016; Wijayaratne *et al*, 2018) but they have many disadvantages such as negative impacts on human, animals and environment (Arthur, 1996). Reduced-risk insecticides (Arthur, 2007) are better options to overcome the above problems (Phillips and Throne, 2010). Spinosad is a bacterial formulation derived from *Saccharopolyspora spinosa* (Bacteria: Actinobacteridae) (Mertz and Yao, 1990). Spinosad negatively affects the insect nervous system (Salgado and Sparks, 2005). It has been tested against several stored-product insects (Boina *et al.*, 2012; Subramanyam *et al.*, 2016; Wijayaratne and Rajapakse, 2018) but information on its residual effect on different surfaces is lacking. Therefore, the objective of this research was to evaluate the residual effect of spinosad applied on different surfaces on the survival of *R. dominica* and *T. castaneum* adults.

Material and methods

The experiments were conducted at ambient environmental conditions according to completely randomized design. There were four replicates. Commercially-available spinosad was sprayed on polypropylene, gunny bag (jute), filter paper, polythene and metal at the label rate. Twenty adults of *R. dominica* or *T. castaneum* were introduced onto each surface. Survival of insects was observed at 2 and 6 days following introduction.

Results and discussion

Higher residual efficacy of spinosad was observed on polypropylene, gunny bag (jute) and filter paper than metal and polythene. Increased exposure to spinosad recorded higher mortality in both *T. castaneum* and *R. dominica*.

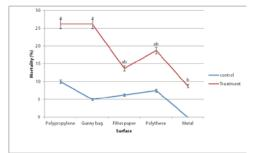


Figure 1. Mortality of *Tribolium castaneum* adults exposed to spinosad-treated surfaces for 2 days.

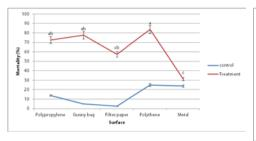


Figure 3. Mortality of *Rhyzopertha dominica* adults exposed to spinosad-treated surfaces for 2 days.

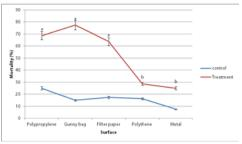


Figure 2. Mortality of *Tribolium castaneum* adults exposed to spinosad-treated surfaces for 6 days.




Figure 4. Mortality of *Rhyzopertha dominica* adults exposed to spinosad-treated surfaces for 6 days.

References

- ARTHUR, F.H, 2007. Insect pest management in stored products using reduced-risk insecticides. In: Navarro, S., Adler, C., Riudavets, J., Stejskal, V. (eds.), Proceedings of the IOBC/WPRS Working Group "Integrated Protection of Stored Products", September 20-23, 2005, Prague, Czech Republic, Institute for Biological Control, Darmstadt, 233-241.
- BOINA, D.R., SUBRAMANYAM, B., MUTAMBUKI, K. 2012. Delayed mortality responses of *Rhyzopertha dominica* (F.) adults subjected to short exposures on spinosad-treated wheat. Journal of Stored Products Research, 48: 149-152.
- GHIMIRE, M.N. ARTHUR, F.H., MYERS, S.M., PHILLIPS, T.W. 2016. Residual efficacy of deltamethrin and β-cyfluthrin against Trogoderma variabile and Trogoderma inclusum (coleopteran: Dermestidae). Journal of Stored Products Research, 66:6-11.
- MERTZ, E.P., YAO, R.C., 1990. Saccharopolyspora spinosa sp nov isolated from soil collected in a sugar rum still. International Journal of Systemic Bacteriology. 40:34-39.
- PHILLIPS, T.W., THRONE, J.E., 2010. Biorational approaches to managing stored-product insects. Annual Review of Entomology. **55**:375-397.
- SALGADO, V.L., SPARKS, T.C., 2005. The spinosyns: Chemistry, biochemistry, mode of action, and resistance. In: Gilbert. L.I., Latrou, K., Gill, S.S. (Eds.), Comprehensive Molecular Insect Science, Vol. 6, Elsevier, Oxford, 137-173.
- SUBRAMANYAM, B., HARTZER, M., BOINA, D.R., 2013. Performance of pre-commercial release formulations of spinosad against five stored-product insect species on four stored commodities. Journal of Pest Science 85: 331-339.
- WIJAYARATNE, L. K. W. AND R. H. S. RAJAPAKSE 2018. Effects of spinosad on the heat tolerance and cold tolerance of Sitophilus oryzae L. (Coleoptera: Curculionidae) and Rhyzopertha dominica F. (Coleoptera: Bostrichidae). Journal of Stored Products Research 77: 84-88.
- WIJAYARATNE, L. K. W., ARTHUR, F.H., WHYARD, S., 2018. Methoprene and control of stored-product insects. Journal of Stored Products Research, **76**:161-169

Effectiveness of spinosad and spinetoram against five stored-product beetle pests under high relative humidity conditions

Goran Andrić^{1*}, Petar Kljajić¹, Marijana Pražić Golić¹, Stanislav Trdan², Tanja Bohinc², Žiga Laznik²

¹ Institute of Pesticides and Environmental Protection, Banatska 31b, 11080 Belgrade, Serbia

² University of Ljubljana, Biotechnical Faculty, Department of Agronomy, Jamnikarjeva 101 SI- 1000 Ljubljana, Slovenia

*Corresponding author: e-mail address: goran.andric@pesting.org.rs